Ticker Symbol: 2633



Taiwan High Speed Rail Corporation 1H, 2021 Operation Report

08/16/2021



Safe Harbor Notice

- The information contained in this presentation and its accompanying announcements, including content relating to business outlooks, financial operations, and business forecasts, is based on information derived from internal corporate data and external economic developments as a whole.
- The Company's actual operations, financial conditions, and operational performance may differ from forecasted information; this may be due to various factors including but not limited to market demand, changes in policies and regulations and overall economic conditions, and other factors or risks beyond the Company's control.
- The information provided in this presentation reflects the Company's current views about the future; correctness, completeness, or reliability of said views are not explicitly or implicitly expressed or warranted. The Company is not responsible for updating or amending changes or adjustments made to the contents of this presentation, if such changes or adjustments should occur in the future.
- For the convenience of readers, this presentation has been translated into English from an original Chinese version. If there is any conflict between the English version and the original Chinese version or any difference in the interpretation of the two versions, information in the Chinese-language presentation shall prevail.



AGENDA

- I. BUSINESS OVERVIEW
- II. FINANCIAL OVERVIEW
- III. MARKET OUTLOOK & CSR PERFORMANCE

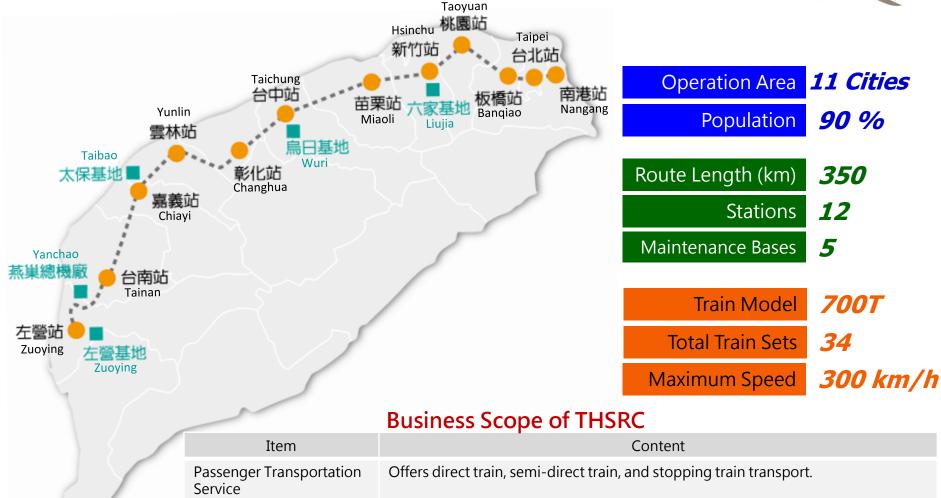


I. BUSINESS OVERVIEW

- 1. High-Speed Rail Network
- 2. Operational Performance

1. High-Speed Rail Network





product displays, train decorations, etc.).

Retail space leasing (convenient stores, food and beverage, etc.), retail, parking lots

at stations, trolley sales, advertising sales(lightboxes, wall space, column space,

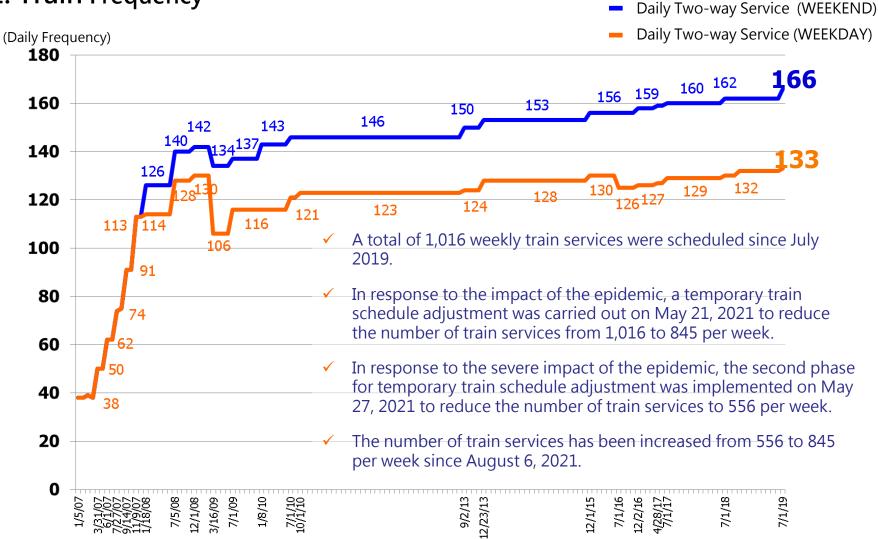
Services

Operation of Affiliated

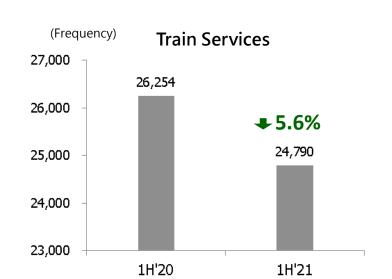
2. Operational Performance

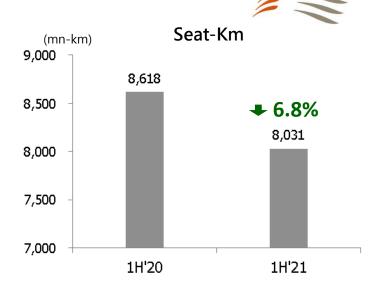


1. Train Frequency



2. Trend of Transportation Capacity & Volume

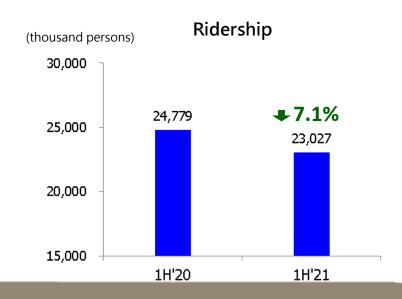


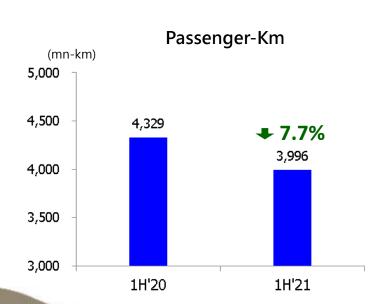




Transportation

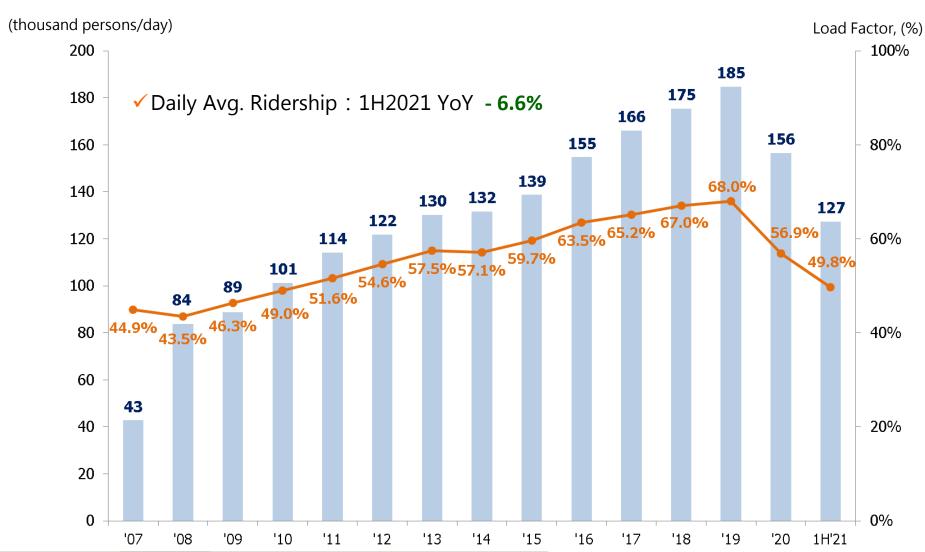
Capacity





3. Ridership & Loading Factor





5. Operational Performance



	2021.01.01 ~ 2021.6.30	2007.01.05 ~ 2021.6.30
Train Services	24,790	696,526
Cumulative Passengers (million passengers)	23.0	676.5
Passenger Kilometers (million-km)	3,996	128,292
Loading Factor	49.75 %	56.58 %
Reliability	100 %	99.69 %
Punctuality (delay<5 min)	99.88 %	99.52 %
Avg. Delay Time (min)	0.08	0.19
Accidents resulting in Liabilities	0	0



II. FINANCIAL OVERVIEW

- 1. Financial Performance
- 2. Financial Risk Management
- 3. Corporate Credit Rating & Market Cap

1. Financial Performance

1. Income Statement

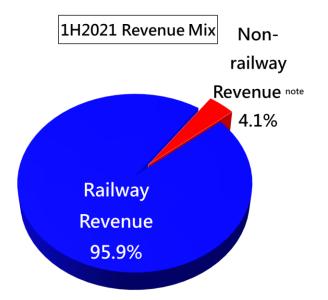
					Variance	
(NT\$mn)	1H2021		1H2020		Amount	Var. %
Operating revenue	15,969	100%	17,206	100%	(1,237)	-7.2%
Operating costs	(12,869)	-80%	(12,647)	-74%	(222)	1.8%
Gross Profit	3,100	20%	4,558	26%	(1,458)	-32.0%
Operating expenses	(615)	-4%	(555)	-3%	(60)	10.8%
Net Operating Income	2,485	16%	4,004	23%	(1,519)	-37.9%
Non-operating income						
and expenses						
Interest expenses	(2,843)	-18%	(3,042)	-18%	199	-6.5%
Stabilization reserve	2,423	15%	271	2%	2,152	794.1%
Others	97	1%	141	1%	(44)	-31.2%
Net Income before tax	2,162	14%	1,373	8%	789	57.5%
Income tax	(295)	-2%	194	1%	(489)	-252.1%
Net Income	1,867	12%	1,567	9%	300	19.1%
EPS	0.33		0.28			

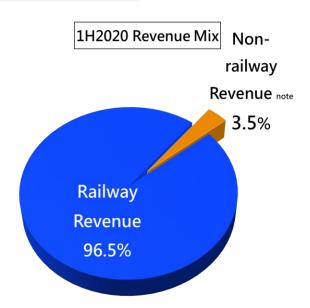
2. Net Profits & Operating Revenues



1) Revenue Structures

(NT\$bn)	1H2021	1H2020	YoY%
Railway Revenue	15.31	16.61	-7.8%
Non-railway			
Revenue	0.65	0.59	10.1%
Total	15.97	17.21	-7.2%



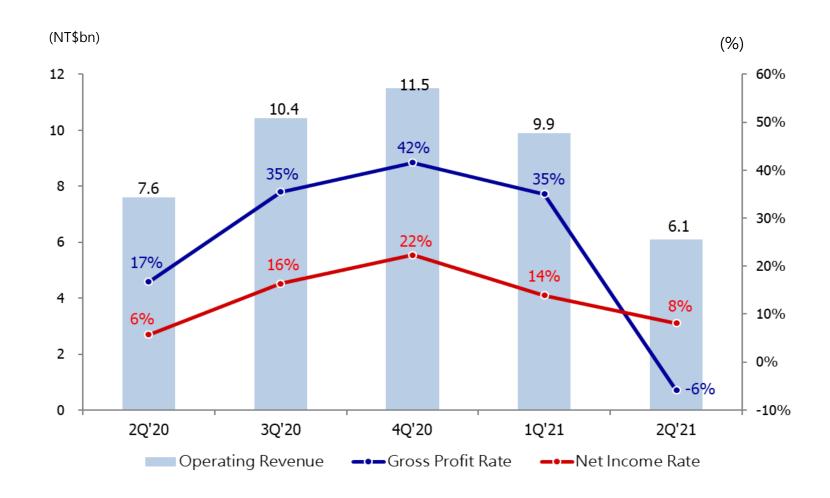


Note: Non-railway revenues mainly include rental incomes, advertising revenues, and onboard sales

2. Net Profits & Operating Revenues

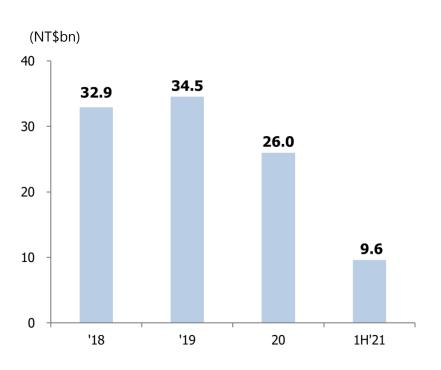


2) Operating Revenue, Gross Profit & Net Income



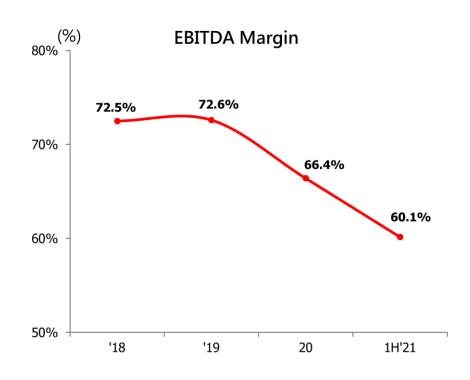
3. EBITDA & EBITDA Margin







• 1H2021 : YoY - 13.3%



✓ EBITDA Margin

 Due to impact of the pandemic in 1H'21 - EBITDA Margin reduced to 60.1%





(NT\$mn)	2021.6.30	2020.12.31	2020.6.30
Current assets	42,589	38,621	39,507
Operating concession asset	372,403	378,291	383,797
Other non-current assets	10,368	10,654	10,213
Total assets	425,360	427,567	433,518
Current liabilities	18,950	7,067	28,188
Non-current liabilities	340,366	350,413	339,496
Total liabilities	359,316	357,480	367,684
Common stock	56,283	56,283	56,283
Capital surplus	173	173	173
Legal reserve & unappropriated earnings	9,588	13,631	9,378
Total equity	66,044	70,087	65,834
Total liabilities & equity	425,360	427,567	433,518

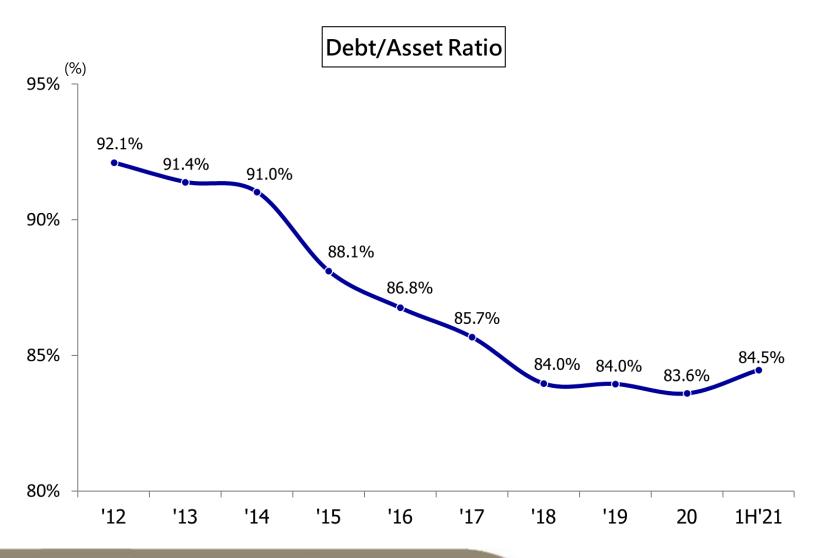


5. Statement of Cash Flows

(NT\$mn)	2021.6.30	2020.12.31	2020.6.30
Cash & cash equivalents at the beginning of the period	652	16,272	16,272
Cash flows from operating activities	7,972	(1,532)	3,715
Cash flows from investing activities	13,604	821	538
Cash flows from financing activities	45	(14,909)	(7,998)
Net increase in cash & cash equivalents	21,597	(15,620)	(11,336)
Cash & cash equivalents at the end of the period	22,249	652	4,936

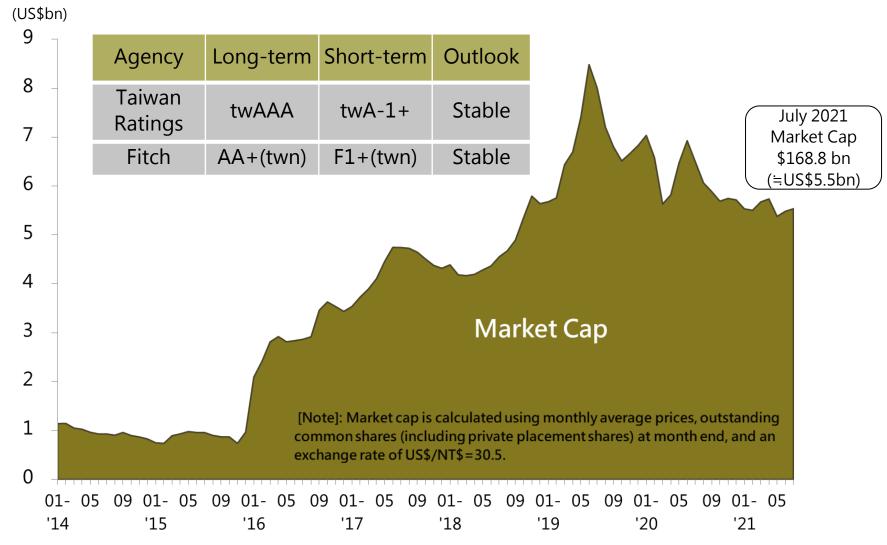
2 · Financial Risk Management





3. Corporate Credit Ratings & Market Cap





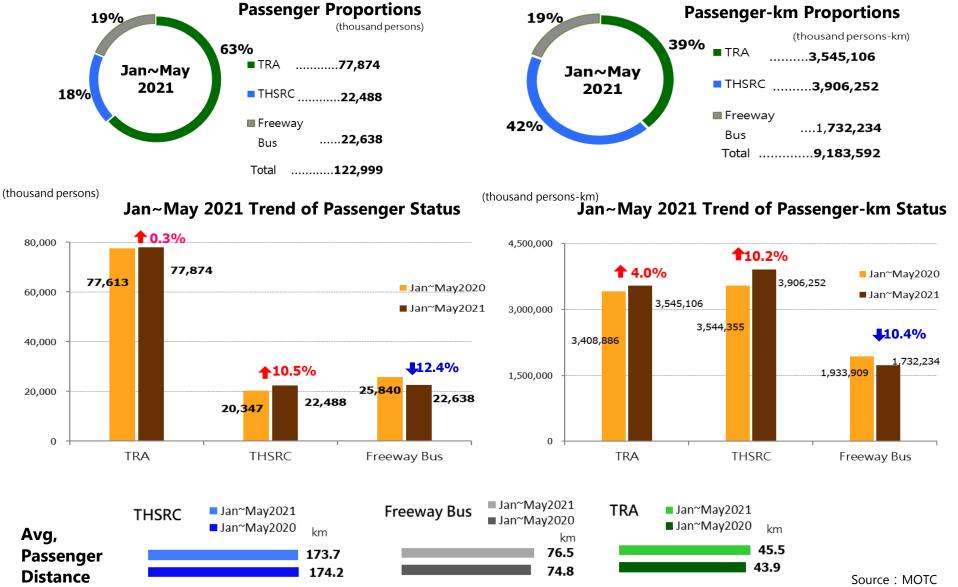


III · MARKET OUTLOOK & CSR PERFORMANCE

- 1. Inter-City Public Transport Market
- 2. CSR Performance

1. Inter-City Public Transport Market





2 · CSR Performance

ESG (Environmental · Social · Governance) Promote and Awards

- ✓ 2021.07 Continued to be selected as a constituent of the "FTSE4Good Index Series."
- ✓ 2021.04 Ranked top 5% in Corporate Governance Evaluation for the fourth consecutive years.
- ✓ 2021.03 For the past 12 years, the "High-Speed Educational Endowment Program" has been in collaboration with the Down Syndrome Foundation to raise an amount of more than NTD 148 million and is estimated to have helped more than 27,000 disadvantaged schoolchildren achieve their dreams of learning.
- ✓ 2021.01 The THSRC e-procurement, a paperless procurement process, was introduced to implement environmental protection and to promote sustainable supply chain development.
- ✓ 2020.12 The first domestic railway company to obtain Environmental Management System (EMS) certification from the British Standards Institute (BSI).
- ✓ 2020.07 Awarded excellent certification under the Corporate Governance Evaluations, hosted by the Taiwan Corporate Governance Association.
- ✓ 2020.07 Continued to be selected as a constituent of the "TWSE CG 100 Index."
- ✓ 2020.06 Continued to be selected as a constituent of the "FTSE4GOOD TIP Taiwan ESG Index."
- ✓ 2014.11 Awarded with the carbon footprint certificate for high-speed rail service, THSR was the first domestic transportation mode to obtain the carbon label.

Conclusion



Vision: To be the platform for advancement and enjoyment.

Integrate technology into services for new 4T smart and convenient life.

THSRC strives to be one of the top ten brands in Taiwan.



To build professional transportation systems that provide high quality services and products.



To implement intelligent transportation that improves operational efficiency and quality, and enhances services, safety, and emergency responses.



To combine unique local cultures and landscapes to create a multicultural platform.



To establish brand culture, enhance talent skills and corporate efficiency, and participate in social caring and environmental protection.



To learn more about THSRC, please visit http://www.thsrc.com.tw

